SHREE FURNITURE









4 WAY WORK STATION Team work makes everything better. With these desks crafted to seat 4 people, group synergy and work productivity levels are much higher. Colour: Walnut Material Size: 1200x600x750mm.



4 WAY WORK STATION Team work makes everything better. With these desks crafted to seat 4 people, group synergy and work productivity levels are much higher. Colour: White Material Size: 1500x600x750mm.





LEO-02

2WAY WORK STATION Team work makes everything better. With these desks crafted to seat 2 people, group synergy and work productivity levels are much higher. Colour: Walnut Material Size: 1500x1500x600x450mm.



LEO-04

4 WAY WORK STATION Team work makes everything better. With these desks crafted to seat 4 people, group synergy and work productivity levels are much higher. Colour: White Material Size: 1500x1500x600x750mm.



2 WAY WORK STATION Team work makes everything better. With these desks crafted to seat 2 people, group synergy and work productivity levels are much higher. Colour: White Material Size: 1500x600x750mm.





4 WAY WORK STATION Team work makes everything better. With these desks crafted to seat 4 people, group synergy and work productivity levels are much higher. Colour: Beech Material Size: 1500x1500x600x750mm.





STREX-01

4 WAY WORK STATION Team work makes everything better. With these desks crafted to seat 4 people, group synergy and work productivity levels are much higher. Colour: White Material Size: 1050x600x750mm.



4 WAY WORK STATION Team work makes everything better. With these desks crafted to seat 4 people, group synergy and work productivity levels are much higher. Colour: White Material Size: 1200x600x750mm.





STREX-02

2 WAY WORK STATION Team work makes everything better. With these desks crafted to seat 2 people, group synergy and work productivity levels are much higher. Colour: White Material Size: 1050x600x750mm.



4 WAY WORK STATION Team workmakes everything better. With these desks crafted to seat 4 people, group synergy and work-productivity levels are much higher. Colour: White Material Size: 1500x1500x600x750mm.



2 WAY WORK STATION Team workmakes everything better. With these desks crafted to seat 2 people, group synergy and work productivity levels are much higher. Colour: White Material Size; 1500x1350x600x750mm.





STREX-05

2 WAY WORK STATION Team work makes everything better. With these desks crafted to seat 2 people, group synergy and work productivity levels are much higher, Colour: White Material Size: 1500x1350x600x750mm.



STREX-07

6 WAY WORK STATION Team work makes everything better. With these desks crafted to seat 6 people, group synergy and work productivity levels are much higher. Colour: White Material Size: 1350x600x750mm.



STREX-09

2 WAY WORK STATION Team work makes everything better. With these desks crafted to seat 2 people, group synergy and work productivity levels are much higher. Colour: White Material Size: 1500x1350x600x750mm.





STREX-08

4 WAY WORK STATION Team work makes everything better. With these desks crafted to seat 4 people, group synergy and work productivity levels are much higher. Colour: White Material Size: 1350x600x750mm.





TRIO-01

4 WAY WORK STATION Team work makes everything better. With these desks crafted to seat 4 people, group synergy and work productivity levels are much higher. Colour: White Material Size: 1050x600x750mm.



3WAY 120 Degree WORK STATION Team work makes everything better. With these desks crafted to seat 3 people, group synergy and work productivity levels are much higher. Colour: White Material Size: 1350x1350x600x750mm.





TRIO-02

4 WAY WORK STATION Team work makes everything better. With these desks crafted to seat 4 people, group synergy and work productivity levels are much higher. Colour: White Material Size: 1200x600x750mm.

ALEXA Series





4 WAY WORK STATION Team work makes everything better. With these desks crafted to seat 4 people, group synergy and work productivity levels are much higher. Colour: White Material Size: 1050x600x750mm.



2 WAY WORK STATION Team work makes everything better. With these desks crafted to seat 2 people, group synergy and work productivity levels are much higher. Colour: White Material Size: 1050x600x750mm.



3WAY 120 Degree WORK STATION Team work makes everything better. With these desks crafted to seat 3 people, group synergy and work productivity levels are much higher. Colour: White Material Size: 1350x1350x600x750mm.



6 WAY WORK STATION Team work makes everything better. With these desks crafted to seat 6 people, group synergy and work productivity levels are much higher. Colour: White Material Size: 1350x600x750mm.

Sparx Series



Sparx-01
4 WAY WORK STATION Team work makes everything better. With these desks crafted to seat 4 people, group synergy and work productivity levels are much higher. Colour: Walnut Material Size: 1200x600x750mm.



Sparx-03

4 WAY WORK STATION Team work makes everything better. With these desks crafted to seat 4 people, group synergy and work productivity levels are much higher. Colour: Walnut Material Size: 1050x600x750mm.





4 WAY WORK STATION Team work makes everything better. With these desks crafted to seat 4 people, group synergy and work productivity levels are much higher. Colour: Walnut Material Size: 1200x600x750mm.





8 WAY WORK STATION Team work makes everything better. With these desks crafted to seat 8 people, group synergy and work productivity levels are much higher. Colour: Walnut Material Size: 1500x1350x600x450mm



2 WAY WORK STATION Team work makes everything better. With these desks crafted to seat 2 people, group synergy and work productivity levels are much higher. Colour: Walnut Material Size: 1500x1350x600x450mm





PSW-02

1 WAY WORK STATION Team work makes everything better. With these desks crafted to seat 1 people, group synergy and work productivity levels are much higher. Colour: Walnut Material Size: 1500x1350x600x750mm.



PSW-04

4 WAY WORK STATION Team work makes everything better. With these desks crafted to seat 4 people, group synergy and work productivity levels are much higher. Colour: Walnut Material Size: 1500x600mm.



Colour: Walnut Material Size: 1500x600mm.






PSW-05

4 WAY WORK STATION Team work makes everything better. With these desks crafted to seat 4 people, group synergy and work productivity levels are much higher. Colour: Walnut Material Size: 1500x600mm.



PSW-07

2 WAY WORK STATION Team work makes everything better. With these desks crafted to seat 2 people, group synergy and work productivity levels are much higher. Colour: Walnut Material Size: 1050x500mm.







PSW-08







2 WAY WORK STATION Team work makes everything better. With these desks crafted to seat 2 people, group synergy and work productivity levels are much higher. Colour: Walnut Material Size: 1350x525mm.



3 WAY WORK STATION Team work makes everything better. With these desks crafted to seat 3 people, group synergy and work productivity levels are much higher. Colour: Walnut Material Size: 1050x525mm.



2 WAY WORK STATION Team work makes everything better. With these desks crafted to seat 2 people, group synergy and work productivity levels are much higher. Colour: Walnut Material Size: 900x525mm.



WST-10 Cabin Table Size -1650x750x750mm Side Unit Size- 900x450x750mm Back Unit Size- 1650x450x750mm



Cabin Table Size -1800x750x750mm Side Unit Size- 1050x450x750mm Back Unit Size- 1800x450x750mm





WST-11 Cabin Table Size -1500x750x750mm Side Unit Size- 900x450x750mm Back Unit Size- 1500x450x750mm





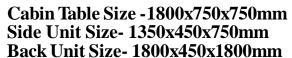






DT-107







DT-109



Executive Table





ET-02





Cabin Table Size -1500x750x750mm Side Unit Size- 1050x450x750mm Back Unit Size- 1200x450x1200mm

ET-04

ET-03











Cabin Table Size -1500x750x750mm Side Unit Size- 1050x450x750mm Back Unit Size- 1200x450x1200mm

NEXA Series









NEXA-05



















NEXA-12



NEXA-13



NEXA-14





NEXA-14



















MT-07





MT-09











MT-16



MT-17

MT-18

Meeting Table Size Dia 900x750mm











Table Size- 1500x600x750mm

Height Adjustable Table









Table Size- 1500x600x750mm

Wooden Storage











ST-01 ST-02 ST-03 ST-04



ST-05







ST-08

ST-06 ST-07 **Storage Size- 1200x40x750 / 2100mm**











Mobile Pedestal Size- 400x450x680mm

ST-12







ST-14


ST-15

Storage Size- 1500x450x1200 / 2100mm









Storage Size- 2400x450x 2100mm

ST-19

Metal Storage











Metal Storage Size- 900x457x 1980mm







Locker Storage Size- 450x450x 1980mm LC-02

Rack Size- 900x457x 1980mm

FC-02

Reception

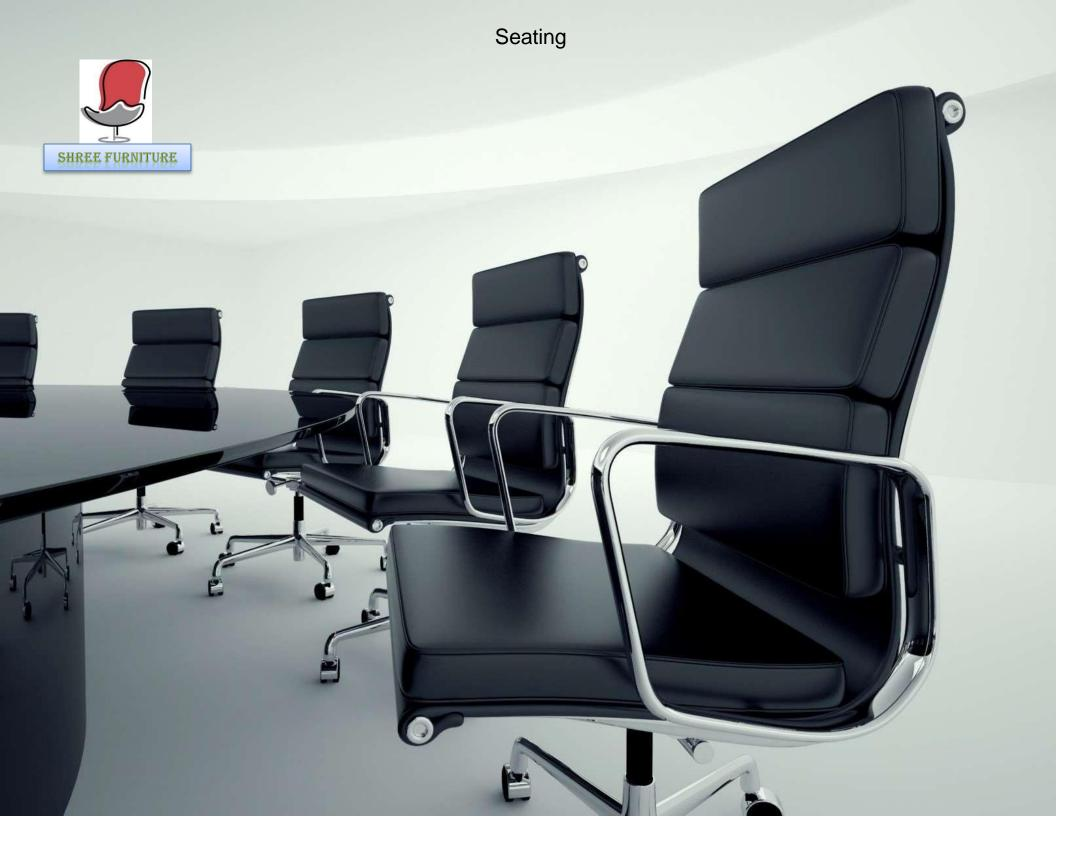








Reception Size- 1200x600x 1050 / 1200mm



Director Chair





















BB-108







BB-111









3 ١٠٦٠







BB-118













BB-121



BB-123





BB-122































BB-144



BB-146



BB-148



BB-145





BB-149







BB-150



BB-208



BB-211



A.

BB-209





























BB-223



BR-224



BB-227













BB-226



















BB-235



Task Chair



























BB-312













Visitor Chair







Training Chair







BB-376




























BB-504





BB-506











BB-510



BB-511















BB-521



BB-524



BB-522



BB-525



BB-523









BB-527







BB-528







BB-532













BB-553









BB-554









BB-614

Educational Furniture











Table Size- 1200x550x750mm

BSD-704













BSD-708



BSD-709





BSD-711





BSD-712 BSD-713







BSD-714





BSD-717 BSD-718








BSD-720





BSD-721



PIN BOARD



WHITEBOARD



BSD-722



SHREE FURNITURE

GSTIN: 07CBTPS6369G1ZS

Mob-7836018822

Email Id- shreefurnitureorg@gmail.com

Registered Office:-Rzh-197/1 flat no.202A street No.-

12 Palam colony delhi 110077

Factory Address – G-11, Sector-6 Noida Uttar Pradesh

201301